

Order Tip



For Magento 2.x

Extension User Guide



Introduction: The Order Tip extension enables customers to show appreciation to their delivery partners by giving them a tip. This feature allows customers to manually add a tip during the checkout process, providing them with the flexibility to express gratitude for excellent service. The added tip will be clearly displayed in the order details, ensuring transparency and acknowledgement of the customer's gesture towards the delivery person. This simple yet effective functionality enhances the overall customer experience and fosters positive interactions between customers and delivery partners.

Feature List

1. Effortless Installation:

- Seamlessly install the extension using standard processes, ensuring a smooth integration into your system.

2. Flexible Configuration:

- Configure the extension effortlessly to align with your store's unique requirements through the Admin Panel. This flexibility ensures a tailored and personalized experience.

3. Custom Tip Selection:

- In addition to the predefined tip options, customers have the freedom to select any of the rendered tip amounts according to their preference during the checkout process. This provides flexibility and ensures that customers can choose a tip amount that aligns with their satisfaction with the service provided.

Copyright © 2024 Evince Development Pvt. Ltd.



4. Manual Tip Entry:

- Customers also have the option to add a tip manually by entering a custom amount themselves. This feature caters to situations where customers may want to express their appreciation with a specific tip amount not covered by the predefined options.

Overall, these features contribute to a seamless and customizable tipping experience for customers, allowing them to express gratitude to delivery partners in a way that best suits their preferences and satisfaction with the service received.

Note: The Order Tip module will not function with downloadable and virtual products.

.



> Backend Functionality

1. Configuration

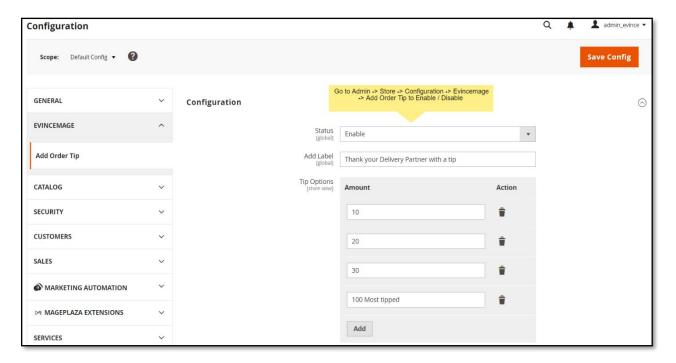


Figure 1 - Configuration

- To enable the general configuration, please go to Store >> Configuration >> Evincemage
 >> Add Order Tip
- Select enable if you want to enable this module.



2. Checkout Page

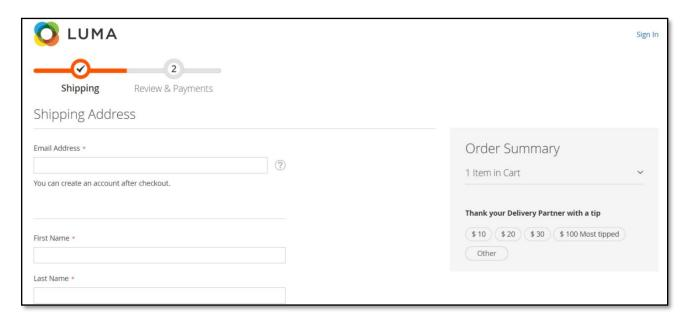


Figure 2 - Checkout Page

You can find Tips in the order summary section.



3. Checkout Page

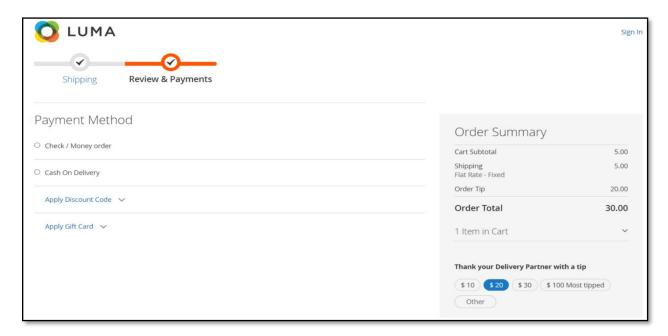


Figure 3 – Checkout Page.

• You can find **Tips** in the order summary section.



4. My Account Order Page

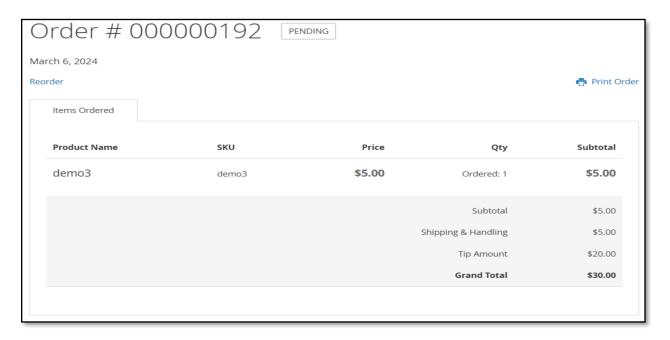


Figure 4 – My Account Order Page.

Go to My Account >> My Orders to see tip added to order.



5. Admin Order Page

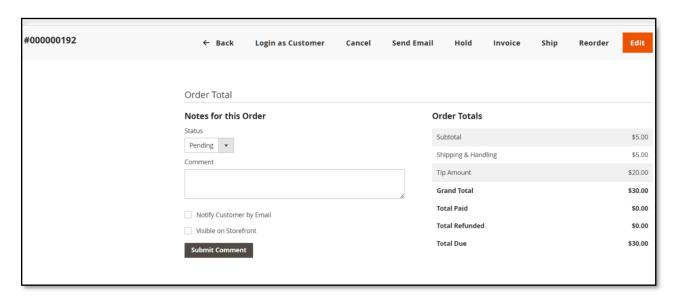


Figure 5 – Add Tags to Orders

• Go to Admin >> Order to see tip added to order.

EVINCEMAGE



Our passion is to build a strong Magento extension for mobile-based and desktop web themes.

- 100+ Magento projects completed
- 100+ Magento extensions developed
- 14+ Magento developer
- 99% repeat and referral client ratio



Go to our website to learn more about our work;

- Our corporate website https://evincedev.com/
- Our Magento 2.x extension https://evincemage.com/magento-2-extensions.html
- Our Magento 1.x extension https://evincemage.com/magento-extension.html
- Our extension support https://evincemage.com/contact-us/

We at Evince like to keep our customers ahead of the curve by providing the best solution with the latest technologies.

